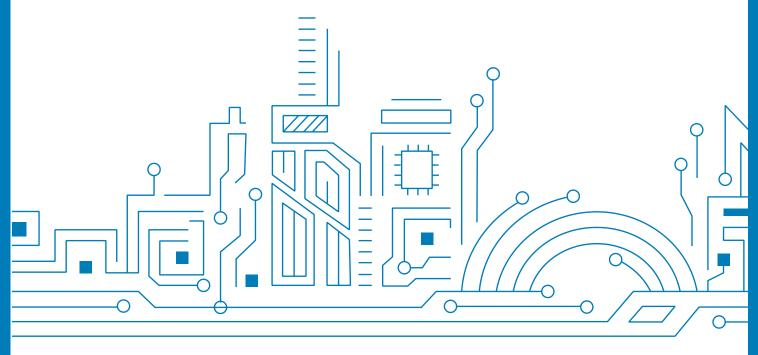


High Precision Multi-band

Active Antenna

AGR6302 AGR6303

Datasheet V1.0





www.allystar.com



Notice, Statement and Copyright

ALLYSTAR Technology offers this document as a service to its customers, to support application and engineering efforts that use the products designed by ALLYSTAR Technology. Products and specifications discussed herein are for reference purposes only. Performance characteristics listed in this document do not constitute a warranty or guarantee of product performance.

ALLYSTAR Technology assumes no liability or responsibility for any claims or damages arising out of the use of this document, or from the use of integrated circuits based on this document, including, but not limited to claims or damages based on infringement of patents, copyrights or other intellectual property rights.

This document contains proprietary technical information which is the property of ALLYSTAR Technology, copying of this document and giving it to others and using or communication of the contents thereof, are forbidden without express authority. Offenders are liable to the payment of damages. ALLYSTAR Technology reserves the right to make changes in its products, specifications and other information at any time without notice.

For more recent documents, please visit www.allystar.com. Copyright © Allystar Technology (Shenzhen) Co., Ltd. 2018. All rights reserved.

Confidential 5



TABLE OF CONTENT

TABL	E OI	F CONTENT	3
1	PRC	DUCT OVERVIEW	4
	1.1 1.2 1.3 1.4	General description Features Product image Block diagram	4 5
2	SPE	CIFICATIONS	6
	2.1 2.2 2.3	Antenna performance RF performance Mechanicals and environment	7
3	ME	CHANICAL SPECIFICATION	8
4	PRC 4.1	DUCT HANDLING	
5		DERING CODES	
6	REV	ISION HISTORY	. 10

List of tables

Table 1 Antenna performance	6
Table 2 RF performance	7
Table 3 Mechanicals and environment	7
Table 4 Ordering codes	9

List of figures

Figure 1 Product image	. 5
Figure 2 Block diagram	. 5
Figure 3 Mechanical specification	. 8



1 PRODUCT OVERVIEW

1.1 General description

With the demands for high precision position, it increases the needs of received GNSS satellites' number, making the trend of receiving multi-band GNSS system. Choosing a correct antenna is hugely important since antennas are the main interface between the GNSS space segment and the user, especially on multi-band system.

ALLYSTAR Active Antenna AGR6302/AGR6303 is designed by unique technology, covering GPS, BDS, Galileo, GLONASS, IRNSS and QZSS system, details please refer to table 1. The antenna features stable signal quality and more angle receiver on the practical conditions. It employs the stack four feeds antenna architecture with hybrid to achieve the multi-band operation/ lower axial ratio/wider half power beam width and excellent right hand circular polarization.

With the newly architecture, the active part has two stages, two level LNA, and also one filter for lower band, the other for higher band. And then, the combiner and the third level LNA output the RF gain to receiver. It provides excellent noise figure/ RF linear and LNA gain and out band rejection, resulting in good signal/noise ratio and anti-interference.

It is housed in a compact, industrial-grade waterproof and magnet mount enclosure. Using internal magnets, the antenna can be installed almost anywhere allowing for greater flexibility.

1.2 Features

- Multi-band GNSS reception
- LNA gain: 30 dB typ.
- High rejection SAW filter
- Low noise figure 1.6 dB
- Waterproof enclosure (IP67)
- Great axial ratio: over full bandwidth
- Magnetic mounting supported
- Wide 3dB beam-width

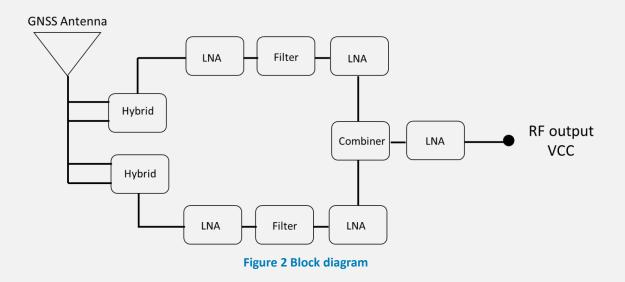


1.3 Product image



Figure 1 Product image

1.4 Block diagram





V1.0

2 SPECIFICATIONS

2.1 Antenna performance

Table 1 Antenna performance

Parameter	Specification				
		GPS: L1, L2C			
		BDS: B1I, B1C, B2I			
	AGR6302	Galileo: E1, E5b			
		GLONASS: L1			
		QZSS: L1-C, L2C			
Support system		GPS: L1, L1C, L5C			
		BDS: B1I, B1C, B2a			
	AGR6303	Galileo E1, E5a			
	AGR6303	GLONASS: L1			
		QZSS: L5			
		IRNSS: S-L5			
Antenna architecture	Stack four feed				
Antenna dimension	41x41x4mm for higher band				
	47x47x7mm for lower band				
Polarization	RHCP				
Axial ratio	<2dB				
Antenna peak gain	0-2dBi for higher band (with 100x100mm GND)				
Antenna peak gain	3-5dBi for lower band (with 100x100mm GND)				
	122° on X-Z plane for higher band				
3dB beam width	122° on Y-Z plane for lower band				
SUB Deam width	100° on X-Z plane for higher band				
	104° on Y-Z plane for lower band				



2.2 RF performance

Table 2 RF performance

Parameter	Specification			
LNA gain	30 dB typ. at all operation band on 3.3V			
Noise figure	≤2dB			
Output SWR	<2			
Output impedance	50 Ohm			
	Higher band	In-band ±80MHz>35dB		
Out-band rejection	lower band	In-band ±80MHz>35dB		
Support voltage	2.5-5.5V / 3.3V typ.			
Power consumption	22mA at 3.3V			
	10kv air discharge			
ESD protection	4kv contact			

2.3 Mechanicals and environment

Table 3 Mechanicals and environment

Parameter	Specification
Dimension	Diameter 79mm x Height 24mm
RF cable	RG174 3M SMA(M) 180° (customization)
Operation temperature	-40° to +85°
Relative humidity	40% to 95%
Mounting	Magnet mount
Water proof	IP67
Environment	ROHS and REACH



3 MECHANICAL SPECIFICATION

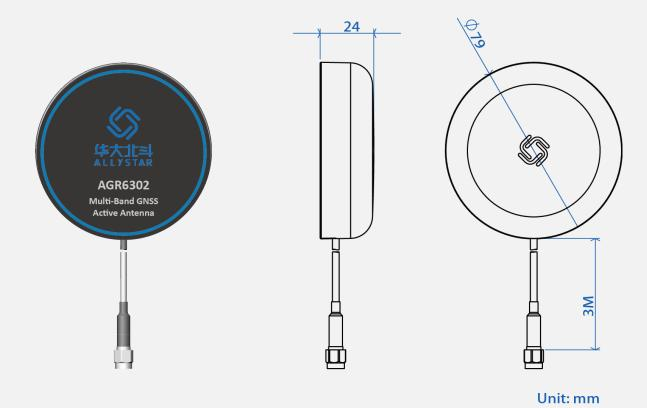


Figure 3 Mechanical specification

Confidential 5



4 **PRODUCT HANDLING**

4.1 Disposal information

This device must not be treated as household waste.

For more detailed information about recycling electronic components contact your local waste management authority.



5 ORDERING CODES

Table 4 Ordering codes

		GNSS					
Ordering Number	Category	GPS/QZSS	BDS	GLONASS	Galileo	IRNSS	Features
AGR6302-D079AA0	Active antenna	\checkmark	✓	✓	\checkmark	\checkmark	L1 + L2 band
AGR6303-D079AA0	Active antenna	✓	✓	✓	✓	✓	L1 + L5 band



6 **REVISION HISTORY**

Revision	Date	Author	Status / Comments
V1.0	2018-12-03	Daisy	Start version, first released





www.allystar.com



info.gnss@allystar.com

 5F, Building No.4, Winlead Intelligent Park, No.3, FaDa road (middle), Bantian Subdistrict, LongGang District, Shenzhen City, Guangdong Province, China.

