PRODUCT SPECIFICATION

1.0 SCOPE

Product performance and test methods for Micro-Coaxial connectors

2.0 PRODUCT DESCRIPTION

Micro-Coaxial Connector

3.0 RATINGS

A. VOLTAGE

60 Vrms

B. TEMPERATURE

-40°C TO +90°C

C. OPERATING FREQUENCY

DC to 6 GHz

D. IMPEDANCE

50 OHM

E. VSWR

1.3 MAX (DC to 6 GHz)

REVISION: D8	ECR/ECN INFORMATION: EC No: 172041	MICRO C	1 of 5		
ם ו	DATE: 2018/02/12		50 OHMS		1013
DOCUMENT NUMBER:		CREATED / REVISED BY:	CHECKED BY:	APPRO\	/ED BY:
PS-73598-021		Darry/Cela	Darry	Darry	

TEMPLATE FILENAME: PRODUCT_SPEC[SIZE_A](V.1).DOC

PRODUCT SPECIFICATION

4.0 TEST CONDITION

Unless otherwise specified all tests performed in accordance with MIL-STD-202

5.1 ELECTRICAL:

(1) Contact Resistance:

A. Measure contact resistance of mated pair.

B. Requirement:

Inner contact: $20 \text{ m}\Omega \text{ MAX}$ Outer contact: $10 \text{ m}\Omega \text{ MAX}$

(2) Insulation Resistance:

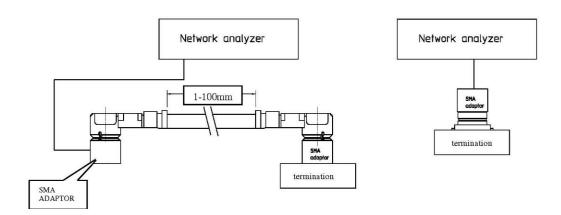
- A. Apply 100V between inner and outer contacts in accordance with MIL-STD-202, Method 302.
- B. Requirement: $500M\Omega$ MIN

(3) Dielectric Withstand Voltage:

- Á. Apply AC 200 Vrms between inner and outer contact in accordance with MIL-STD-202, Method 301. A leakage current 6mA MAX.
- B. Requirement: No breakdowns or damage to connector.

(4) VSWR

- A. Measure VSWR as shown below (or using equivalent setup) from DC to 6 GHz
- B. Requirement: 1.3 MAX (DC TO 6 GHz) for mated pair



REVISION:	ECR/ECN INFORMATION:	PS-73598-0210			SHEET No.
D8	EC No: 172041	MICRO COAXIAL CONNECTOR 50 OHMS			2 of 5
	DATE: 2018/02/12				
DOCUMENT NUMBER:		CREATED / REVISED BY:	CHECKED BY:	APPRO\	/ED BY:
PS-73598-021		Darry/Cela	Darry	Darry	

PRODUCT SPECIFICATION

5.2 MECHANICAL:

(1) Mating & Unmating Force

A. Mate cycle parts 30 times.

B. Requirements:

Mating force: Initial 20N MAX. After 30 cycles 15N MAX. Unmating force: Initial 5N MIN. After 30 cycles 1.5N MIN.

(2) Durability:

A. Mate cycle parts 30 times.

B. Requirements:

Inner contact resistance: Initial 20 m Ω MAX. After testing 25 m Ω MAX. Outer contact resistance: Initial 10 m Ω MAX. After testing 15 m Ω MAX.

(3) Cable retention force (Mated status):

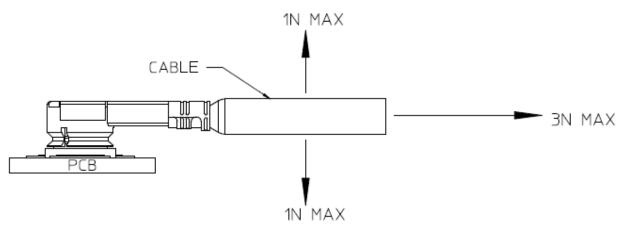
A. Testing: apply force on the cable as shown in Fig.3 with 100mA applied.

B. Requirements:

Appearance: No looseness, chipping, breakage or other damage.

Electrical: No discontinuity greater than 1 microsecond.

Inner contact resistance: Initial 20 m Ω MAX. After testing 25 m Ω MAX. Outer contact resistance: Initial 10 m Ω MAX. After testing 15 m Ω MAX



Note: See E-73598-021-SK to edit above sketch

(4) Vibration

A. Apply the following vibration profile to mated connector pair while 100mA current is applied:

Frequency: 10Hz → 10Hz / 15minutes

Half amplitude, peak value of acceleration: 1.5mm or 59m/s² (6G)

Axes: 3 mutually perpendicular directions, 5 cycles (75min) for each direction

B. Requirements:

Appearance: No looseness, chipping, breakage or other damage.

Electrical: No discontinuity greater than 1 microsecond.

D8	ECR/ECN INFORMATION: EC No: 172041 DATE: 2018/02/12	PS-73598-0210 MICRO COAXIAL CONNECTOR 50 OHMS		3 of 5	
DOCUMENT NUMBER:		CREATED / REVISED BY:	CHECKED BY:	APPRO\	/ED BY:
PS-73598-021		Darry/Cela	Darry	Darry	

PRODUCT SPECIFICATION

Inner contact resistance: Initial 20 m Ω MAX. After testing 25 m Ω MAX. Outer contact resistance: Initial 10 m Ω MAX. After testing 15 m Ω MAX.

(5) Shock

A. Apply profile below to mated pair in accordance with MIL-STD-202, Method 213, condition B. During testing apply DC 100mA.

Peak value of acceleration: 735m/s² (75G)

Duration: 11 milliseconds Wave Form: Half sinusoidal

Directions: 6 mutually perpendicular directions, 3 cycles in each direction

B. Requirement

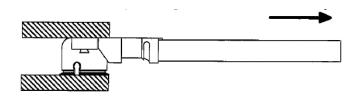
Appearance: No looseness, chipping, breakage or other damage.

Discontinuity: No discontinuity greater than 1 microsecond.

Inner contact resistance: Initial 20 m Ω MAX. After testing 25 m Ω MAX. Outer contact resistance: Initial 10 m Ω MAX. After testing 15 m Ω MAX.

(6) Cable crimp strength

A. Testing: Pull cable as shown below.



B. Requirements:

No damage after 4N pull force.

5.3 ENVIRONMENTAL:

(1) Thermal shock

A. Testing: Apply the following profile for 5 cycles:

-40°C/30 minutes → 5~35°C/5 minutes MAX. → 90°C/30 minutes → 5~35°C/5 minutes MAX.

B. Requirements:

Appearance: No looseness, chipping, breakage or other damage. Inner contact resistance: Initial 20 m Ω MAX. After testing 25 m Ω MAX. Outer contact resistance: Initial 10 m Ω MAX. After testing 15 m Ω MAX. Insulator resistance: Initial 500M Ω MIN. After testing 100 M Ω MIN.

D8	ECR/ECN INFORMATION: EC No: 172041 DATE: 2018/02/12	PS-73598-0210 MICRO COAXIAL CONNECTOR 50 OHMS			4 of 5
DOCUMENT NUMBER:		CREATED / REVISED BY:	CHECKED BY:	APPRO\	/ED BY:
PS-73598-021		Darry/Cela	Darry	Darry	

PRODUCT SPECIFICATION

(2) Humidity

A. Testing: Apply the following profile in accordance with MIL-STD-202, Method 103, Condition B:

Temperature: 40±2°C Humidity: 90~95% Duration: 96 hours

B. Requirements:

Appearance: No looseness, chipping, breakage or other damage. Inner contact resistance: Initial 20 m Ω MAX. After testing 25 m Ω MAX. Outer contact resistance: Initial 10 m Ω MAX. After testing 15 m Ω MAX. Insulator resistance: Initial 500M Ω MIN. After testing 100 M Ω MIN.

(3) High Temperature Life

A. Testing: Apply the following profile:

Temperature: 90±2°C Duration: 96 hours

B. Requirements:

Appearance: No looseness, chipping, breakage or damage.

Inner contact resistance: Initial 20 m Ω MAX. After testing 25 m Ω MAX. Outer contact resistance: Initial 10 m Ω MAX. After testing 15 m Ω MAX.

(4) Salt spray

A. Testing: Apply the following profile in accordance with MIL-STD-202, Method 101:

Temperature: 35±2°C

Salt percentage (by weight): 5±1%

Duration: 48 hours

B. Requirements:

Appearance: No exposure of base metal on interface or mating surface. Inner contact resistance: Initial 20 m Ω MAX. After testing 25 m Ω MAX. Outer contact resistance: Initial 10 m Ω MAX. After testing 15 m Ω MAX. Insulation resistance: Initial 500M Ω MIN. After testing 100 M Ω MIN.

D8	ECR/ECN INFORMATION: EC No: 172041 DATE: 2018/02/12	PS-73598-0210 MICRO COAXIAL CONNECTOR 50 OHMS			5 of 5
DOCUMENT NUMBER:		CREATED / REVISED BY:	CHECKED BY:	APPRO\	<u>/ED BY:</u>
PS-73598-021		Darry/Cela	Darry	Darry	

TEMPLATE FILENAME: PRODUCT_SPEC[SIZE_A](V.1).DOC