

HEIDI-O-90

~13° x 45° oval beam optimized for Luxeon Rebel. Variant with beam direction rotated 90°.

TECHNICAL SPECIFICATIONS:

Dimensions Ø 21.6 mm

Height 11.7 mm

Fastening tape, pin

Colour clear

Box size 480 x 280 x 300 mm

Box weight 11.1 kg

Quantity in Box 3264 pcs

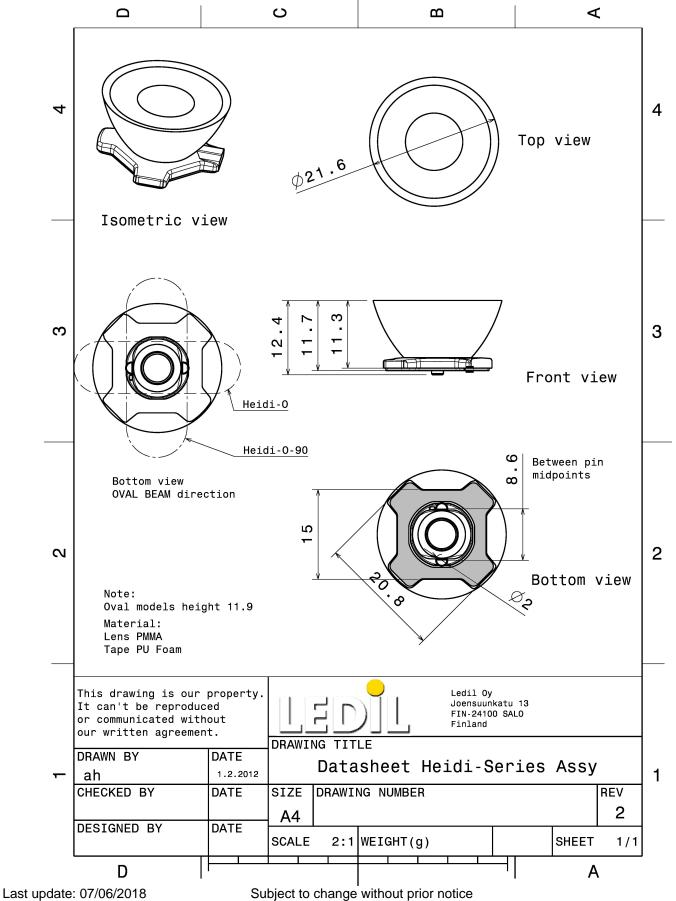
ROHS compliant yes 1



MATERIAL SPECIFICATIONS:

Component	Туре	Material	Colour
HEIDI-O-90	Single lens	PMMA	clear
HEIDI-TAPE	Tape	PU tape	black





LEDiL is a registered trademark of LEDiL Oy in the European Union, USA, and certain other countries.

PHOTOMETRIC DATA (MEASURED):

CREE 💠

LED XHP35 HD
FWHM 17.0 + 38.0°
Efficiency 84 %
Peak intensity 3.230 cd/lm
LEDs/each optic 1
Light colour White



CREE ÷

Required components:

 LED
 XHP35 HI

 FWHM
 13.0 + 47.0°

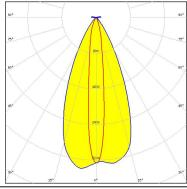
 Efficiency
 94 %

 Peak intensity
 3.400 cd/lm

 LEDs/each optic
 1

LEDs/each optic 1
Light colour White
Required components:





CREE 🕏

 LED
 XP-L HD

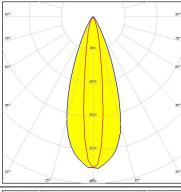
 FWHM
 16.0 + 40.0°

 Efficiency
 88 %

 Peak intensity
 3.600 cd/lm

LEDs/each optic 1
Light colour White
Required components:





DESCRIPTION LUMILEDS

 LED
 LUXEON A

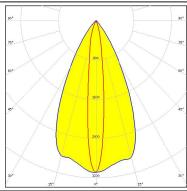
 FWHM
 14.0 + 54.0°

 Efficiency
 82 %

 Peak intensity
 3.090 cd/lm

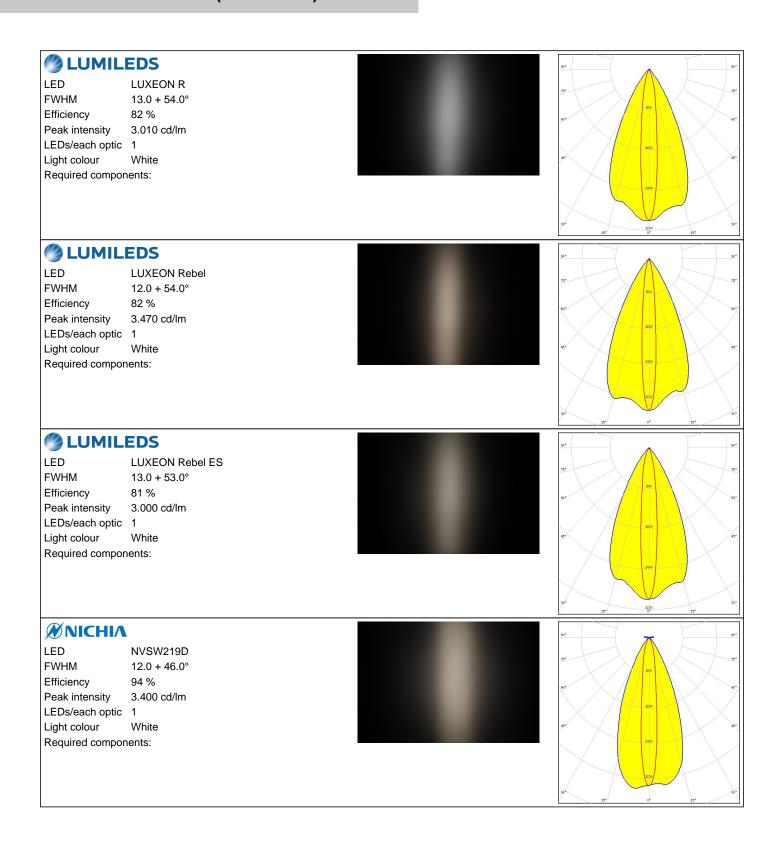
LEDs/each optic 1
Light colour White
Required components:



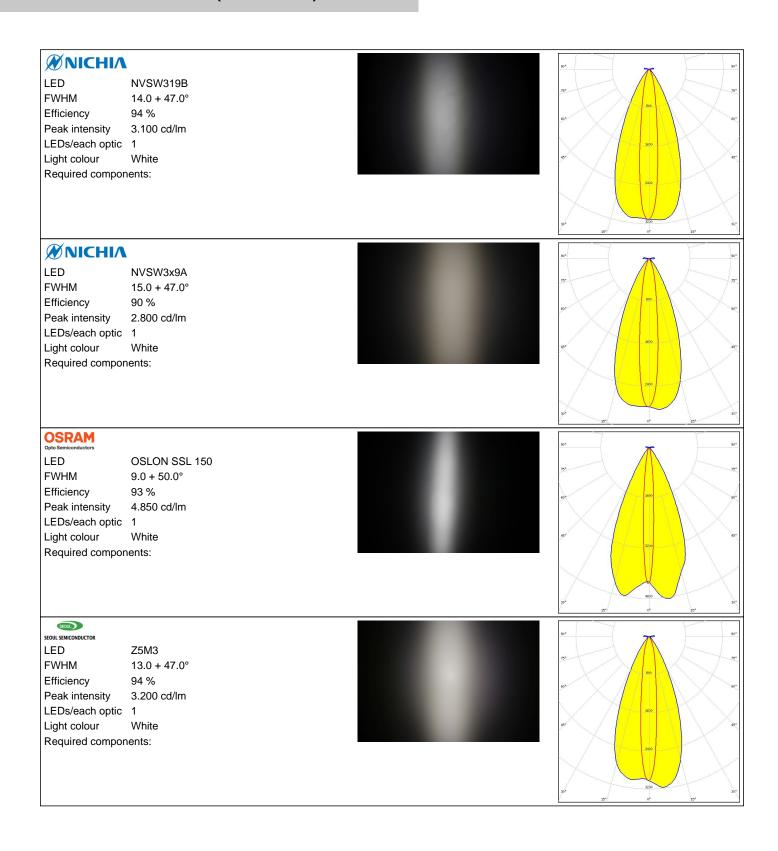




PHOTOMETRIC DATA (MEASURED):




PHOTOMETRIC DATA (MEASURED):





PHOTOMETRIC DATA (MEASURED):

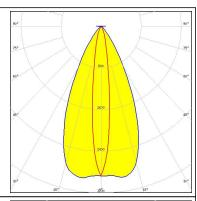


PHOTOMETRIC DATA (SIMULATED):

CREE 💠

LED XP-G2 HE **FWHM** 14.0 + 50.0° Efficiency 88 % Peak intensity 2.938 cd/lm

LEDs/each optic 1 Light colour White Required components:

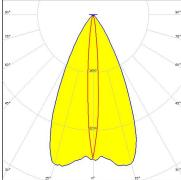




LED LUXEON SunPlus 20 Line (150 deg)

FWHM 9.0 + 52.0° Efficiency 88 % Peak intensity 4.298 cd/lm

LEDs/each optic 1 White Light colour Required components:

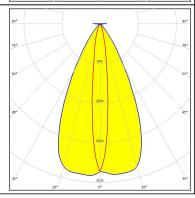


OSRAM Opto Semiconductors

LED OSCONIQ P 3737 Flat

FWHM 12.0 + 54.0° Efficiency 91 % Peak intensity 3.068 cd/lm

LEDs/each optic 1 Light colour White Required components:





GENERAL INFORMATION:

NOTE: The typical beam angle will be changed by different color, chip size and chip position tolerance. The typical total beam angle is the full angle measured where the luminous intensity is half of the peak value.

MATERIALS:

As part of our continuous research and improvement processes, and to ensure the best possible quality and availability of our products, LEDiL reserves the right to change material grades without notice.

PRODUCT DATA USER AGREEMENT AND DISCLAIMER:

The measured data in the provided downloadable LEDiL Product Datasheets and Mechanical 2D-Drawings is rounded and provided as reference for planning. LEDiL Oy's optical specifications have been verified by conducting performance testing of the products in accordance with the company's quality system. The reported data are averaged results of multiple measurements with typical variation. LEDiL Oy reserves the right to without prior notification make changes and improvements to its products.

LEDiL Oy assumes neither warranty, nor guarantee nor any other liability of any kind for the contents and correctness of the provided data. The provided data has been generated with highest diligence but the provided data may in reality not represent the complete possible variation range of all intrinsic parameters. Therefore, in certain cases a deviation from the provided data could occur.

LEDiL Oy reserves the right to undertake technical changes of its products without further notification which could lead to changes in the provided data. LEDiL Oy assumes no liability of any kind for the possible deviation from any provided data or any other damage resulting from the usage of the provided data.

The user agrees to this disclaimer and user agreement with the download or usage of the provided files.

LEDIL Oy

Joensuunkatu 13 FI-24240 SALO Finland

LEDiL Inc.

228 West Page Street Suite D Sycamore IL 60178 USA

Local sales and technical support

www.ledil.com/ where_to_buy

Shipping locations

Salo, Finland Hong Kong, China

Distribution Partners

www.ledil.com/ where_to_buy